

Gr. 1- Learning at Home Plan -2

April 14-17, 2020. "WE GOT THIS! & YOU DO TOO!"

Helpful Notes to Parents:

- ** Please remember this is another 4 day week! **
- Remember we are trying to "maintain continuity of learning," about 60 mins a day
- Please DO NOT let your child enthusiastically start working "ahead"
- Worksheets/ Art pages are in your child's "Slippery (plastic) Blue Work Folder"

PLEASE Remember! You can choose any, all (or none) of the activities!

 ${rac{d}{2}}$ Do what works for your family and what fits into your lives! ${rac{d}{2}}$

Math: (Odds & Even Visual AND a NUMBERLINE visual are at bottom of pg. 5)

- MEMORIZATION is not expected for Gr 1 numberline/ruler/counters/visuals OK!
- please mark/ correct your child's work, and watch out for numeral reversals

Spelling Words: - we are continuing /SH/ this week (on Seesaw)

Classroom On-line Meeting aka "Google Hangout"

Deep breath! This week expect an email from your teacher inviting your child to join us for an on-line class meeting, using "Google Hangout". There will be a LINK in the email for you to click on a few minutes before the assigned start time. SAVE THE EMAIL with the link. You will also receive a "Code of Conduct" letter to review with your child. Participation is OPTIONAL. It should be fun to "see" everyone! We got this!

Easter is a season...

 DON'T WORRY if the Easter activities don't get completed this week- Easter is a season- you have lots of time to finish these pages

Feel free to email us! M-F-8:30 - 3:30 abouvier@sosschool.ca jthomson@sosschool.ca



Gr. 1- Learning at Home Plan -2

April 14-17, 2020. "WE'VE ALL GOT THIS!"

Message from Mrs. B & Mrs. T

ALLELUIA! HAPPY EASTER! We hope you are all celebrating the rising and New Life of our Lord! We are trying to celebrate Easter with you this week! Have some egg-cellent fun! Love Mrs. B and Mrs. T

- ☐ Grow Your Faith- This is EASTER WEEK! ALLELUIA!
 - LENT is over, so try to finish up all the pages in your LENT BOOK.
 - WORK SHEET: <u>Easter Word Match</u>
 Sequence the Easter story by colouring, then cutting out the pictures and words and gluing them in the correct order (see example)




□ <u>R</u>	Raz-Kids	Reading D	<u>aily -</u> Log into <u>w</u>	ww.raz-kids.com	<u>l.</u>
			Teacher:	<u>"abouvier123" 0</u>	R "jthomsonh"
	\square Monday	□Tuesday	\square Wednesday	□Thursday	□Friday
	Try to read 15	i-20 minutes/day.	Don't forget to read	other books and fill	your Home Reading Log
□ <u>M</u>	<u>lath</u> : - 000	S & EVEN Bool	klet. Complete any	2 pages this w	eek (pg 5- poster)
□С	lassroon	n On-line M	deeting- OPTION	IAL! Email to con	ne!
			Gr. 1- 10:00		
□ <u>S</u>	pelling F	ocus for	the Week:	- sh	

- Complete a 'sh' assignments posted on SEESAW (see below)

Writing

- After listening to the Easter Story https://www.youtube.com/watch?v=5nZYEWQnims fill in your own ideas on the Jesus is Risen page in your work folder and your Easter Acrostic poem (see examples)






Art Project: Colour/cut out the BUTTERFLY. Hang up in your work space!



CHALLENGE Art Project: Holy Week Art Page.

Palm Sunday- People put palm branches on the ground for Jesus. Draw a palm branch! Holy Thursday- Jesus washed the Apostles' Feet. Draw a foot print! Good Friday- Jesus died on the cross for you. Draw a crown of thorns. Easter Sunday- Jesus rose from the dead with a new life! Decorate an Easter Egg!





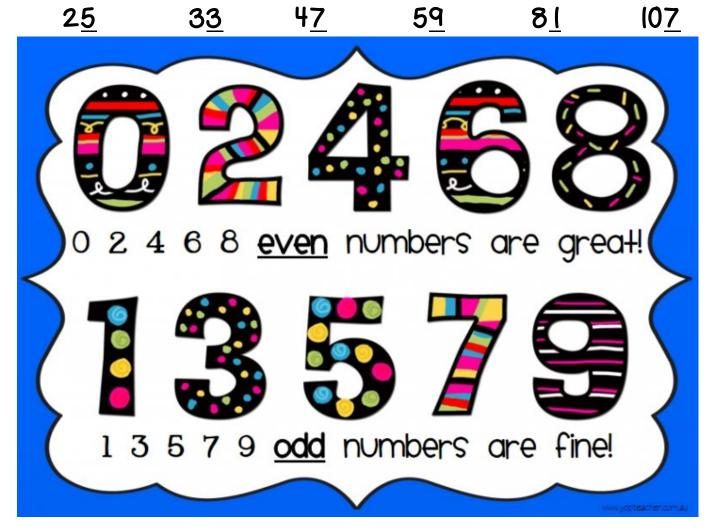
- □ SEESAW Online Learning: -Log in to SEESAW.ca
- □ SeeSaw activities:
 - 1 FOCUS: Art/Religion: "Decorate Easter Eggs" start April 14th
 - 2 FOCUS: Religion: "Holy Week Recount" start April 14th
 - 3 FOCUS: Spelling/Reading: "Shelly the Shark" start April 15th
 - 4 FOCUS: "Speed Reading /Sh/ Words" start April 16th
 - 5 FOCUS: Math "Odds and Evens" start April 16th
 - 6 FOCUS: Gr 1- "Novel/ Chocolate Fever" start April 17th
- SeeSaw activity: Check for PE or French activities

Hope you had a fun week! Happy EASTER! Love, Mrs. Thomson and Mrs. Bouvier



Odds and Evens printable... Remember....

- any number is EVEN if it ends with an EVEN number 22 34 46 58 80 104
- any number is ODD if it ends with an ODD number



NUMBERLINE if you would like one ©

